

## Traveling Safely With Smartphones



#### Traveling with Smartphones - Do's and Don'ts

- Bring a dedicated loaner device; do not bring your personal smartphone
- Use smartphones with removable batteries when possible
- · Assume that all information on your device could be compromised while traveling in a foreign country
- Avoid social media, banking, and other sensitive sites while traveling
- Never store passwords or sensitive information on your smartphone
- Do not click on links in text messages or emails especially from people you do not know
- Do not jailbreak or root your smartphone
- Examine all mobile devices for evidence of tampering upon your return

### To Do When Traveling

## Ensure that your phone's software is up to date

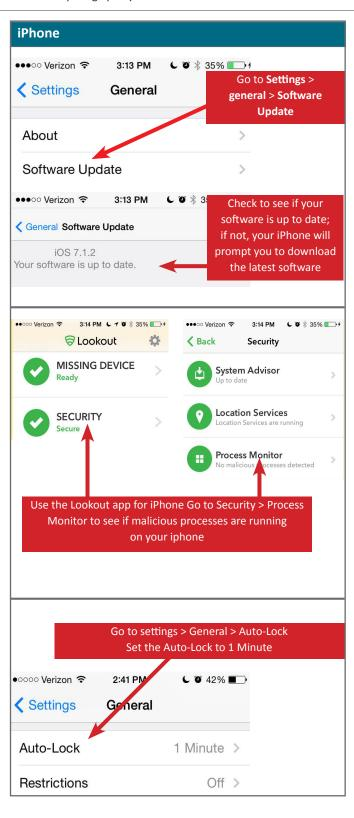
- Use apps to ensure that the software on your smartphone is up to date.

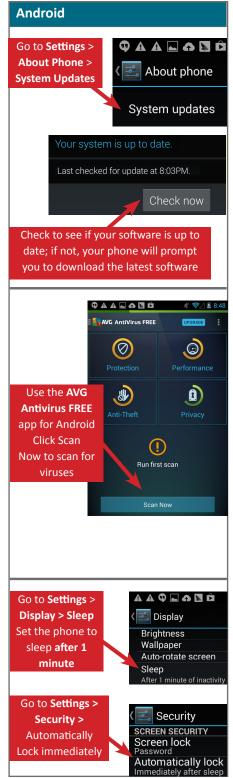
### Protect your phone against Malware

 - Like a computer, your phone is vulnerable to malware. Use anti-virus apps to ensure that your phone is protected.

# Set your phone to lock automatically

 In case you lose your device, you want your smartphone to lock automatically to prevent physical access.







## Traveling Safely With Smartphones



#### **Traveling with Smartphones - Best Practices**

- Assume that your phone may be scanned forensically when you enter a foreign country
- If possible, encrypt the data on your phone
- Consider installing a VPN on your device as more secure alternative to saving information locally

#### To Do When Traveling

#### **Disable Wi-Fi and Bluetooth**

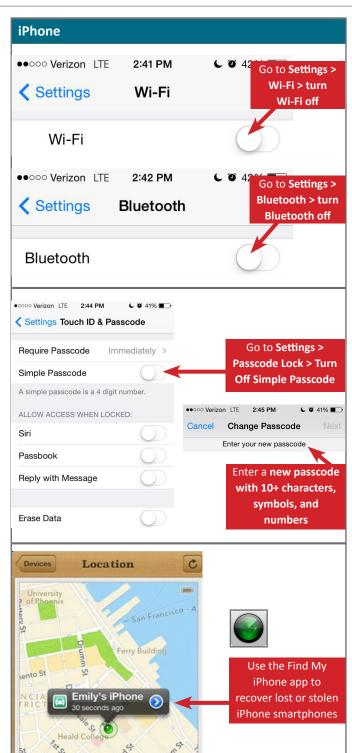
- Disable Wi-Fi and Bluetooth on your smartphone; Wi-Fi and Bluetooth can render your smartphone vulnerable to malware and hacking.

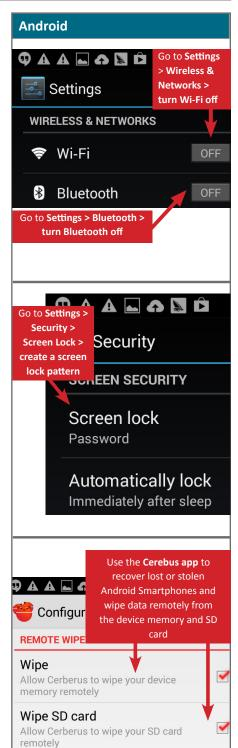
#### Use a 10+ character password or Screen Lock Pattern

- Short passrwqwords are vulnerable to brute force attacks. Chose a password with a combination of letters, numbers, and symbols. If using a Screen Lock Pattern, choose a complicated pattern.

### Recover lost or stolen smartphones and wipe data

 Find my iPhone and Cerebus can locate lost devices and wipe data remotely from lost or stolen smartphones.





### **Useful Links**

A Parent's Guide to Internet Safety Privacy Rights Clearinghouse Microsoft Safety and Security Online Guardian www.fbi.gov/stats-services/publications/parent-guide www.privacyrights.org/fs/fs18-cyb.htm www.microsoft.com/security/online-privacy/social-network www.onguardonline.gov/topics/social-networking-sites.aspx

